

HOLIDAYS ... FUN TIME ...

Summer holidays are around the corner. Despite the hot sun, we can still have a lot of fun, so vacation is here for a sweet treat. To enhance the child's creativity and innovation for the progressive learning, we have designed a few engaging activities and holiday homework. Kindly encourage your ward to do the following activities to enhance their skills and make learning a joyful experience.

Morning Blessings- Parents can help children to inculcate good habits by doing, Surya Namaskar and encouraging them to greet all elders in the morning.

Being responsible- Spend a week with your elders. Observe their routine. Listen to their childhood memories, incidents from the past and watch their old family albums. This will strengthen the bond between you and your elders. Don't forget to capture them in the form of short videos.

Engage in Hobbies – Explore Interests, Spend time on activities you enjoy, such as sports, music or art.

Adopt a Tree - Encourage your child to adopt a tree in the park around you and make sure that you take care of it daily by watering it. Also, click a picture with it and share it with your class teacher.

Stay Active: Engage in regular exercise, whether through sports, walking, cycling, or home workouts.

Outdoor Activities: Spend time outdoors, enjoying nature through hiking, swimming, or camping.

Helping Others: Do a good deed at least once a week, fostering a sense of community.

Travel and Explore: Visit local museums, parks, or historical sites.

Trips: Plan trips, whether it's a family vacation or day trips to nearby attractions.

Stay Safe: Follow health guidelines, stay hydrated.

Parents can help their ward to memorize their home address and contact numbers


IMPORTANT: Please feel free to contact the class teacher regarding any query.

HOLIDAY ASSIGNMENT

CLASS: I

★ Do the holiday homework in respective subject notebooks.


English: Activity 1: Reading Time



Read the story and find common nouns and proper nouns.
Common nouns:
Proper nouns:


Activity 2: Read the story 'The Girl Who Cried Wolf' from My First Safety Workbook. (pg-59)

The Girl Who Cried Wolf.
Arrange the story in order.





Activity3:













Make your child watch any of the above movie and narrate the story in class when school reopens.

MATHEMATICS

Activity1: Let's Decode The Message

Use the code given below to find the animals name.

A	В	С	D	E	F	G	н	1	1	K	L	М	N	0	P	Q	R	S	T	U	٧	W	X	Y	Z
1	2	3	4	5	6	7	8	9	10	11	12	13	14	15	16	17	18	19	20	21	22	23	24	25	26

7 9 18 1 6 6 5

5 12 5 16 8 1 14 20

4 9 14 15 19 1 21 18

26 5 2 18 1


7 15 18 1 12 12 1

15 3 20 15 16 21 19

16 12 1 20 25 16 21 19

20 9 7 5 18

Activity 2: Let's solve and colour as per the colour code. (9- red, 7- green, 4- pink,5- blue, 6- brown, 8- purple)



Activity1: Daddy And Baby On Board

Nature is the purest portal to the inner peace. Let's nurture the nature so that we have a better future. Let's complete the assignment which will provide us the understanding on how to plant a seed and help our mother nature.

The child can perform this activity of planting seeds with his/her father as a token of love on Father's Day (June 15).

Directions: Use the words from the box and fill in the blanks given below.

654 55461	nshine water eds hole	pot soil fingers plan	ts	
1.	Place some		into a	
2.	Make a		with your	
3.	Drop some	3	into the	
4.	Cover the		with	
5.	Pour		into the	
6.	Give your		lots of	
7.	Wait for your new		to grow.	

Activity2: What can we do to care for our environment? Write or draw two things that you can do to help your environment.

Instead of throwing trash in surroundings, we should	
Instead of cutting trees, we should	
Instead of leaving the water tap running, we should	Sold of the second


Activity3: Design a poster on save trees with a slogan.





It was Saturday. At dinner, everyone in Sana's family would talk about one





That day, grandma talked about the carpenter who had come for some wood work.

1st October

Saturday

DAILY NEWS



She also talked about the news she had read in the morning newspaper. It was about how a policewoman saved a boy from drowning in the river.



Then it was Sana's turn.

She started telling about going on a picnic

with her classmates.

Just then, the phone rang.









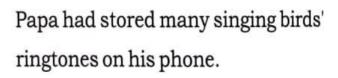


Sana knew it was for Papa.





Papa's phone had a beautiful ringtone of a Cuckoo singing.







He would often play them, one by one, for Sana to enjoy.

She liked all the ringtones.

A. Have you ever heard a cuckoo sing?_

B. Which is your favourite bird?







Papa's **boss** had called. He went away to talk on the phone. He talked for so long that everyone had finished their dinner and had got up to wash their hands.





After Sana brushed her teeth, Papa came to read her a story, but she did not want to hear one. Papa asked, "What happened, Sana?" She said, "You did not hear about what I did today." Papa apologized and requested, "Please tell me again."





C. Write the name of your favourite animal.

Everyone had fun in the zoo.

They saw many animals there, like an elephant, a lion, a giraffe, a snake and a crocodile.



Papa listened to her patiently. So, Sana was happy again.

She asked Papa to read her a story from a book given to her by the class teacher.

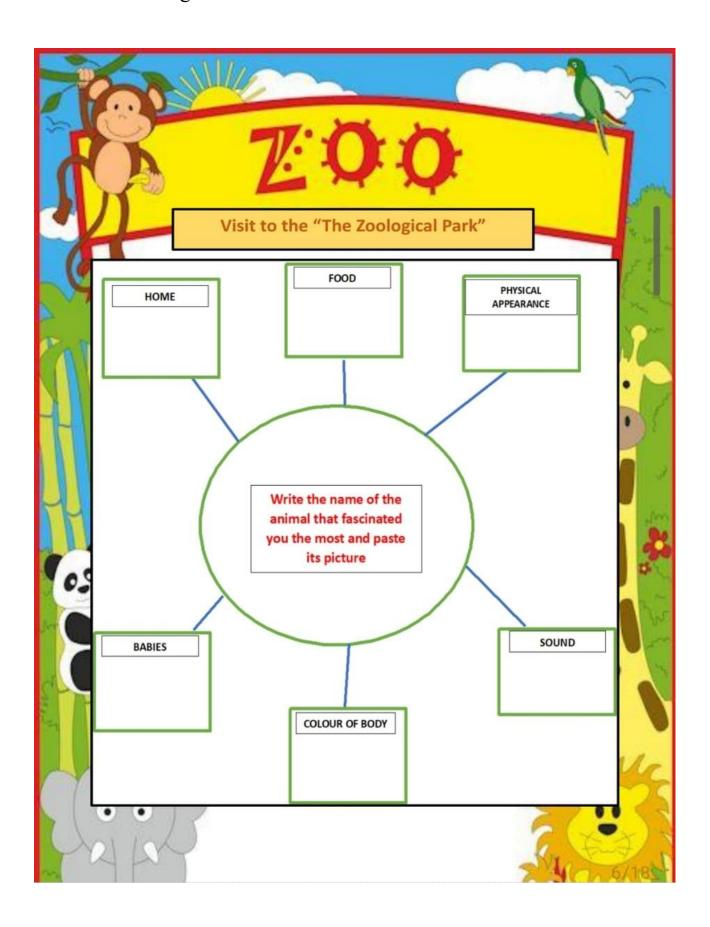
After a while, she felt sleepy.

She said good night and went to sleep.



Activity4: Visit to the zoo.

Explore 'The Zoological Park' and have a first-hand experience on the life of animals. Observe them carefully and learn about their habitats, eating habits, sounds etc. Do remember to click a picture with your favourite animal and fill the details in the format given.



हिन्दी गतिविधि

प्यारे बच्चों, आम तो सबको पसंद होगा न

तो क्यों ना आम को खाने के बाद उसकी गुठली को जमीन में बो दिया जाए | आम फलों का राजा है जानते हो न और यह फल गर्मियों के मौसम में आता है | आपको आम खाने के बाद बची हुई गुठली को धोकर उसे एक गमले में बो देना है | रोज़ उसको पानी देना मत भलूना | अपने बीज को अंकुरित होते हुए देखो | अपने प्यारे पौधे का कोई नाम भी रखो और उसके साथ बातें करो और हाँ अपने गमले को सुंदर पीले और हरे रंगों से सजाना मत भलूना.....

हम सबको पर्यावरण सरंक्षण को ध्यान में रखते हुए अपने घर के आस-पास बड़े फलदार वृक्ष लगाने चाहिए जो हमको फल, छाया और साँस लेने के लिए ऑक्सीजन भी देते हैं।



बाल कथाएँ

किताबें हर छात्र के जीवन में एक महत्वपूर्ण भूमिका निभाती हैं | उन्हें कल्पना की दुनिया से परिचित कराती हैं | बाहरी दुनिया का ज्ञान प्रदान करती हैं | उनके पढ़ने लिखने और बोलने के कौशल में सुधार करती हैं और साथ ही समृति और बुद्धि का विकास करती हैं |



नीचे दिए गए लिंक की सहायता से ऑनलाइन कहानियाँ पढ़िए ।

https://www.dreamlandpublications.com/product-category/story-books/baal-kathayein/ https://storyweaver.org.in/en/stories?language=Hindi&sort=Ratings



श्रीमद भागवत गीता के पन्द्रहवे अध्याय के श्लोक संख्या 1 से 5 तक कंठस्थ कीजिए |

COMPUTER

<u>Paint Software</u>: Do practice for drawing different shapes like rectangle, circle, square, curve and triangle and fill colour in it.

