

#### Dear Parents and Guardians,

As we approach the holiday season, we want to ensure that our preschoolers continue to engage in fun and enriching activities that support their learning and development. To make the holiday break both enjoyable and educational, we have prepared a set of holiday homework tasks designed to foster creativity, curiosity, and exploration in your child.

The holiday homework activities are crafted to align with our preschool curriculum, promoting various skills such as fine motor development, language acquisition, cognitive abilities, and social interaction. We encourage you to participate in these activities with your child, turning learning moments into memorable experiences together.

Please find enclosed a list of suggested activities and materials needed. Remember, the goal is not perfection but rather enjoyment and growth. Feel free to adapt the activities to suit your child's interests and developmental stage.

Should you have any questions or need further guidance, please don't hesitate to reach out to us. We look forward to seeing the creativity and enthusiasm your child brings to these holiday homework tasks.

Wishing you and your family a joyful season!

Warm Regards.

- \*Guidelines for completing summer assignment:
- 1. Attach the pictures, activities and worksheets in a scrap book.
- 2. Label the scrap book and submit after the summer break.

Make a bucket list of things you want to do this summer.



Make some ice lollies using diluted juice, lollipop sticks. You could add fresh fruit & yogurt.



Practice writing letters.

LI Tt Hh

Make a Father's Day card for your father.



Spend 20 minutes daily for physical activity like walking, dancing & playing.

Make a puppet of your

favorite superhero

using paper & Ice

cream stick.

Use chalk to write your

full name on chalk

board.

Draw or paint a

picture of one thing

that made you happy,

it may be your pet, a

even a picture of you

enjoying a sport or

game.

new dish you tasted or



Cut as many shapes as you can with scissors. ( use old newspapers)



Design & make your own boat that will float on water.



Collect any 2 yellow, 3 Green, 4 blue objects from your surroundings.





Learn a dance to be performed in the school assembly.



Learn your phone no. & address.



Practice writing 1 to 20

1	2	3	4	5
6	7	8	9	10
11	12	13	14	<b>15</b>
<b>16</b>	<b>17</b>	18	<b>19</b>	20

Plant seeds & look after them as they grow and take pictures of the daily growth.




https://youtu.be/yrCEqdMfbno?si=hlv gDBLLmGJzJqcq https://pin.it/qaGMviLTC

With the help of above-mentioned link the child has to make any one musical instrument which he/she wants to play...



#### JACK and JILL Sequencing activity (Cut and Paste)









To fetch a pail of water. Jack fell down and broke his crown,


ner Wheeler Resources (##


And Jill came tumbling after.

Jack and Jill went up the hill,

in 3 Teacher Resources com


#### Color by code






1=purple 2=yellow 3=blue 4=grey 5=brown
6=pink 7=orange 8=green 9=red






## PUT THE PICTURES TOGETHER TO TELL THE STORY THE GREEDY DOG









## चलो कहानी सुने। खरगोश और कछुआ



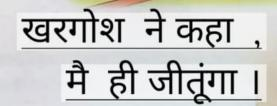
घमंडी खरगोश कछुए का मजाक बना रहा था कि तुम बहुत धीरे चलते हो।


कछुए ने कहा, चलो दौड़ लगाते हैं। बंदर ने दौड़ शुरू करवाई।




खरगोश ने देखा कछुआ तो बहुत धीरे –धीरे चल रहा है। वह पेड़ के नीचे








खरगोश जब उठ कर अंत तक पहुंचा तो उसने देखा कि कछुआ तो दौड़ जीत चुका है। Which out of the two do you think is the correct picture. Tick  $(\checkmark)$  in the box provided.





### LEAFY FUN!



STEP 1: GO OUT IN THE
NEIGHBOURHOOD WITH AN
ADULT. COLLECT FALLEN LEAVES
OF DIFFERENT SIZES.

STEP 2: PASTE THEM ALL USING GLUE ON A WHITE CHART PAPER.


STEP 3: Take a photo of the LEAFY COLLAGE AND PASTE IT ON WHITE PAPER. DO ALL THE LEAVES FEEL THE SAME?

\*You will need\*:

leaves of different

sizes, a sheet of white


paper and glue.




# CIRCLE THE THINGS THAT ARE NOT IN THEIR PROPER PLACE



#### Color the Teddy bear



#### **Color the Helicopter**





)

)

)





Do Your Assignments
But Do Not Forget To Read Books
Spend Time With Family & Friends
Help Birds & Stray Animals

Learn A New Skill, Sharpen Your Talent

Come Back Rejuvenated, Relaxed, Refreshed, Revived, Recharged

Classes
Nursery to VIII
IX to XII

Summer Vacation
6th May 2024 to 25th June 2024
25th May 2024 to 25th June 2024

