



RUKMANI BIRLA MODERN HIGH SCHOOL CLASS:NURSERY HOLIDAY ASSIGNMENT 2024-25

DEAR PARENTS AND GUARDIANS,

As we approach the holiday season, we want to ensure that our preschoolers continue to engage in fun and enriching activities that support their learning and development. To make the holiday break both enjoyable and educational, we have prepared a set of holiday home work tasks designed to foster creativity, curiosity, and exploration in your child.

The holiday home work activities are crafted to align with our preschool curriculum, promoting various skills such as fine motor development, language acquisition, cognitive abilities, and social interaction. We encourage you to participate in these activities with your child, turning learning moment into memorable experience together.

Please find enclose a list of suggested activities and materials, needed. Remember, the goal is not perfection but rather enjoyment and growth. Feel free to adapt the activities to suit your child's interests and developmental stage.

Should you have any questions or need further guidance, please don't hesitate to reach out to us. We look forward to seeing the creativity and enthusiasm your child brings to these holiday homework tasks.

Wishing you and your family a joyful season!

Warm regards.

*Guidelines for completing summer assignment:

- 1. Attach the pictures, activities and worksheets in a scrap book.
- 2. Label the scrap book and submit after the summer break.



Do exercises with your elders.



Kindly help your ward to make a summer treat- like Mango dessert/ Shrikhand/ Mango Smoothie



Stack your clothes according to their colours



Make the Sun with the help of a bangle and matchsticks/ toothpick.



Visit any historical building& take a pic of yourself in front of it. Learn 2 sentences about the building (in hindi).



Make your own table mat using colourful stickers.



Alphabet fun: Learn to form letters with play dough. Collect leaves from your garden and paste them in a scrap book(big-small)









Plant a seed, water it and watch the plant grow.



Draw and colour 3 objects that are red in colour.



Assemble blocks and make a figure of your choice



Learn four Nursery rhymes.

• English
One two buckle my shoe
Chubby cheeks

• . Hindi
Aaloo khachaloo



Make a paper Boat.



Make a set of 5 objects and tie them with rubber bands.



Find 5 circular objects in your surroundings.



Ask your elders to read some stories to you and paste/ draw pictures related to the stories.

Hathi Raja kaha chale



Dance on your favorite song and learn the song.



Do finger printing on your name to label your scrap book.



Paste photos of your family on vacation and mode of conveyance used.



Make a Rainbow using paper strips.




Make Your own Musical Instrument

Kindly refer to the link-

https://youtu.be/yrCEqdMfbno?si=CZaxGxLBmsG3ybmF









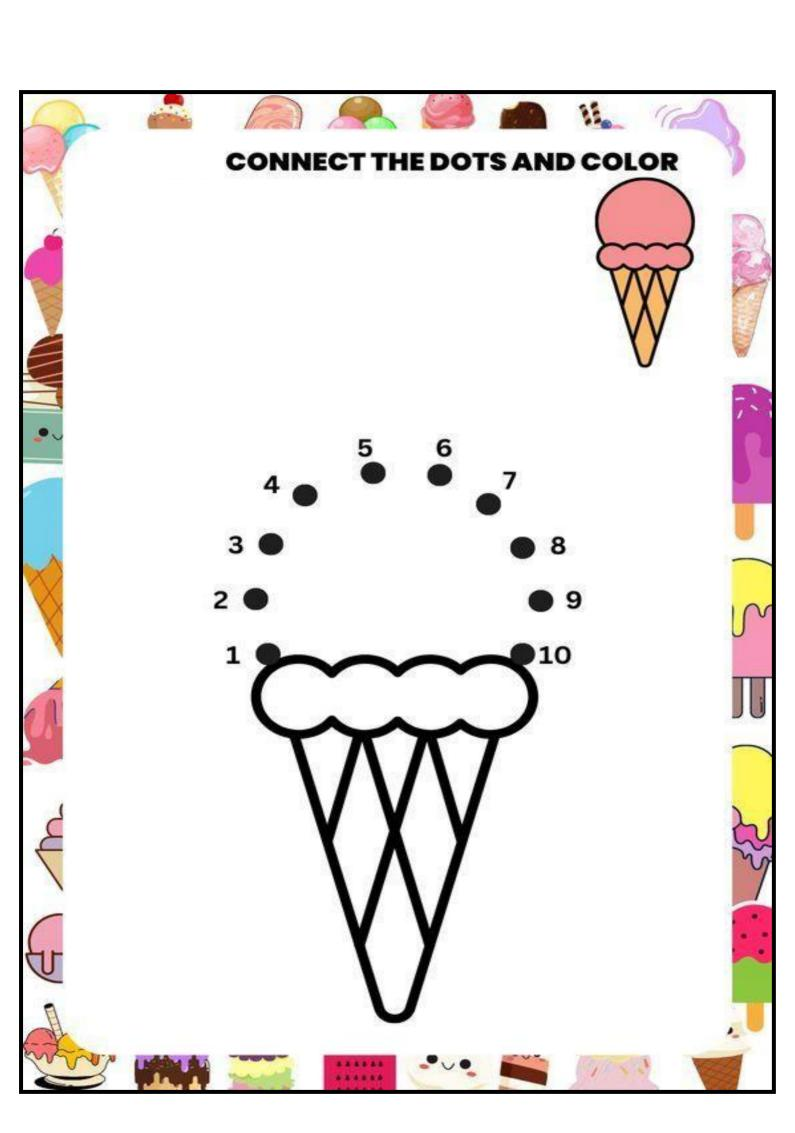
FAMILY TREE

Paste pictures of your family members.



Help the bee find the flower.






Sequencing

Cut out the pictures and paste them in the correct order.

Jack and Jill










Humpty Dumpty



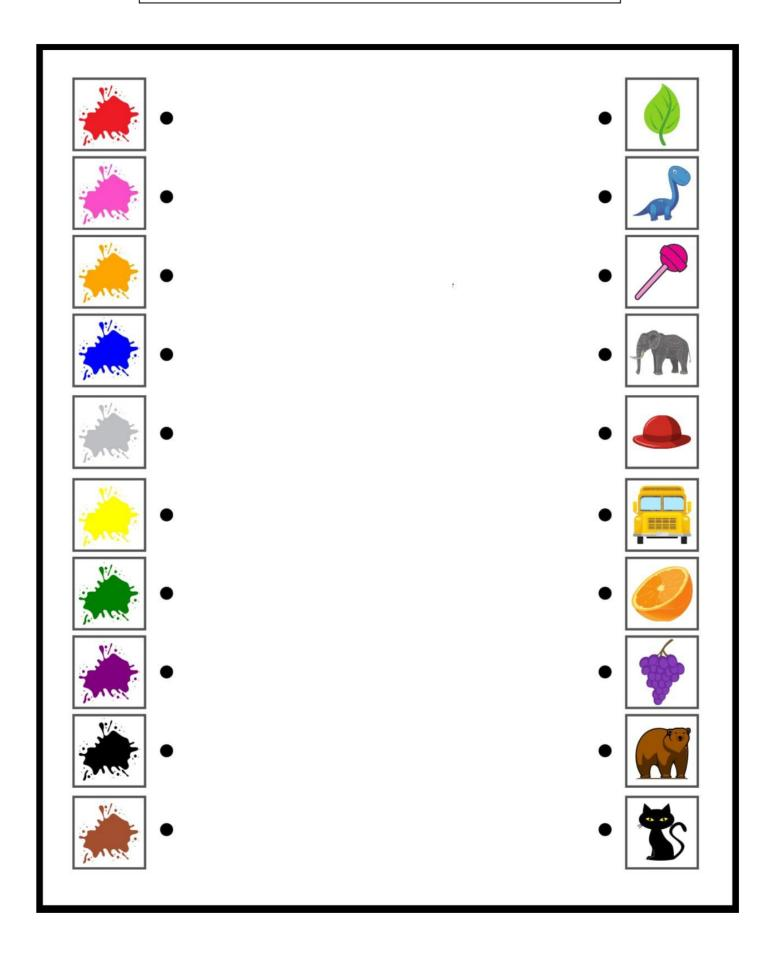









Matching Fun



Colour the clothes according to the picture given



Paste/Draw happy face for safe action and sad face for unsafe action .



